



# **SPECIFICATIONS**

Customer Service: 1-800-460-7019 www.fluidfaucets.com

### **Specifications**

- Metal construction for durability and reliability
- Pressure balancing volume control
- Max-temperature limit stop for added safety
- Integral stop check valves for easy maintenance
- 4" round shower head and 8" shower arm
- Curved diverting tub spout with slip fit connection
- Requires pressure balancing valve F1001B or F1001B-PEX or F1001B-PEX-W
- Valve package and trim package sold separately

#### **Finish**

- CP (Polished Chrome)
- BN (PVD Brushed Nickel)
- MB (Matte Black)

#### Flow Rate

- Showerhead 1.8 gpm @ 60 psig
- Tub spout 4.5 gpm @ 60 psig

#### **Codes and Standards**

- ANSI/ASME A112.18.1
- CSA B125.1
- ADA
- IAPMO / cUPC Listed

## Warranty

- Limited Lifetime Faucet Warranty against material and manufacturing defects for residential use.
- 2 Year Limited Warranty on all industrial, commercial and business applications.

# fluid Wisdom Series Shower Head and Tub Spout Trim Kit Model:F281045T

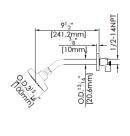
Includes:

F1001T FP6001035-1PB FP6028341 FP6016008 FP10120 FP6098034L Sleeve Tube and Cap Round Cover Plate Wisdom Handle 8" Shower Arm 4" Round Shower Head Curved Diverting Tub Spout



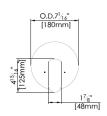


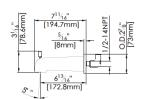




4<sup>3</sup>/<sub>4</sub>" [120.6mm]







1/2"-14NPT



