



SPECIFICATIONS

Customer Service: 1-800-460-7019 www.fluidfaucets.com

Specifications

- Metal construction for durability and reliability
- Pressure balancing volume control
- Max-temperature limit stop for added safety
- Integral stop check valves for easy maintenance
- 4" round shower head and 8" shower arm
- Round diverting tub spout with slip fit connection
- Requires pressure balancing valve F1001B or F1001B-PEX or F1001B-PEX-W
- Valve package and trim package sold separately

Finish

- CP (Polished Chrome)
- BN (PVD Brushed Nickel)
- MB (Matte Black)

Flow Rate

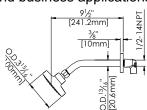
- Showerhead 1.8 gpm @ 60 psig
- Tube spout 4.5 gpm @ 60 psig

Codes and Standards

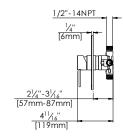
- ANSI/ASME A112.18.1
- CSA B125.1
- ADA
- IAPMO / cUPC Listed

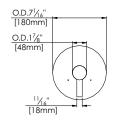
Warranty

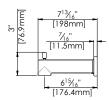
- Limited Lifetime Faucet Warranty against material and manufacturing defects for residential use.
- 2 Year Limited Warranty on all industrial, commercial and business applications.













fluid Citi Series Shower Head and Tub Spout Trim Kit

Model: F241052T

Includes:

F1001T Sleeve Tube and Cap
FP6001035 Round Cover Plate
FP6024041 Citi Handle
FP6016008 8" Shower Arm
FP10120 4" Shower Head
FP6055034 Round Diverting Tub Spout









