## **SPECIFICATIONS**

Customer Service: 1-800-460-7019 www.fluidfaucets.com

## **Specifications**

- Metal construction for durability and reliability
- Pressure balancing volume control
- Max-temperature limit stop for added safety
- Integral stop check valves for easy maintenance
- 18" Switch retro-fit slide rail with 2-way diverter
- 6" square shower head and square hand shower
- 8" shower arm and 2" riser with locking function
- Requires pressure balancing valve F1001B or F1001B-PEX or F1001B-PEX-W
- Valve and trim packages are sold separately

#### **Finish**

- CP (Chrome)
- BN (PVD Brushed Nickel)

#### Flow Rate

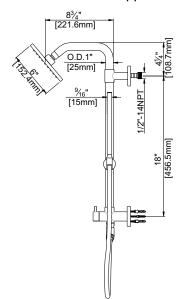
- Hand shower 1.8 gpm @ 60 psig
- Shower head 1.8 gpm @ 60 psig

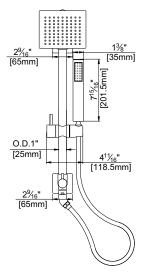
### **Codes and Standards**

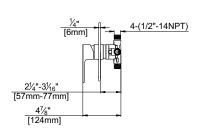
- ANSI/ASME A112.18.1
- CSA B125.1
- IAPMO / cUPC

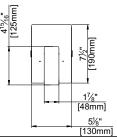
### Warranty

- Limited Lifetime Faucet Warranty against material and manufacturing defects for residential use.
- 2 Year Limited Warranty on all industrial, commercial and business applications.









# fluid Quad Series **Shower Head and Hand Shower** Trim Kit

Model: F161014T-18

Includes:

FP6004048

FP6000150

F1001T Sleeve Tube and Cap FP6001033-1PB Square Cover Plate FP6016041 Quad Handle 18" Switch Main Shower Body FP933003 FP900208 8" Shower Arm for Switch

Square Hand Shower

6" Square Shower Head 60" Shower Hose FP6001006





